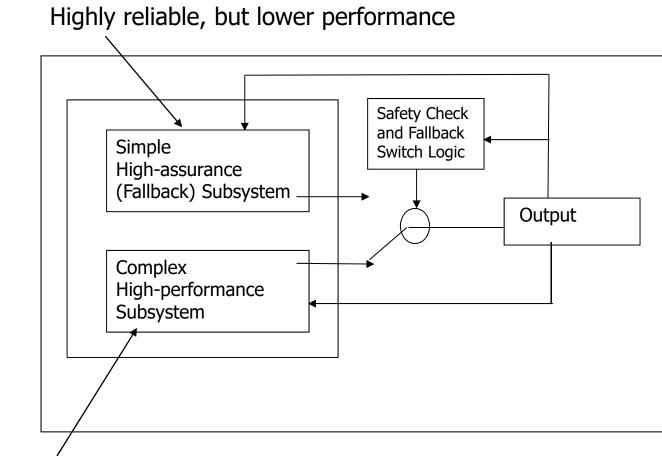
### Simplicity to Control Complexity

#### Based on Slides by Professor Lui Sha

#### An Architectural Pattern for Combining Performance and Robustness



Better performance, but less reliable

An Architectural Pattern for Combining Performance and Robustness

Other examples?

## Reliability

- Reliability for a giving mission duration t, R(t), is the probability of the system working as specified (i.e., probability of no failures) for a duration that is at least as long as t.
- The most commonly used reliability function is the exponential reliability function:

$$R(t) = e^{-\lambda t}$$

where  $\lambda$  is the failure rate.

## Reliability

- Reliability for a giving mission duration t, R(t), is the probability of the system working as specified (i.e., probability of no failures) for a duration that is at least as long as t.
- The most commonly used reliability function is the exponential reliability function:

$$R(t) = e^{-\lambda t}$$
 .

From queueing theory: Probability of zero independent arrivals in *t* time units (Poisson arrival process)

where  $\lambda$  is the failure rate.

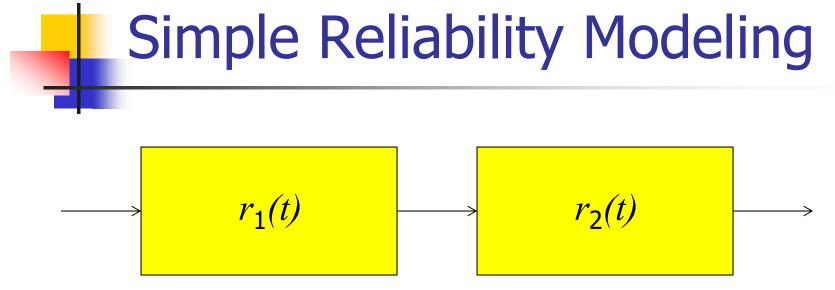
## Reliability

The most commonly used reliability function is the exponential reliability function:

$$R(t) = e^{-\lambda t}$$

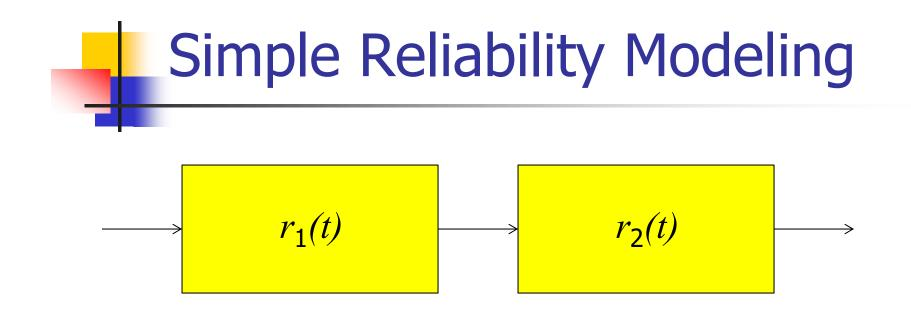
where  $\lambda$  is the failure rate.

Mean time to failure (MTTF) ?



Note: This system needs both components to function.

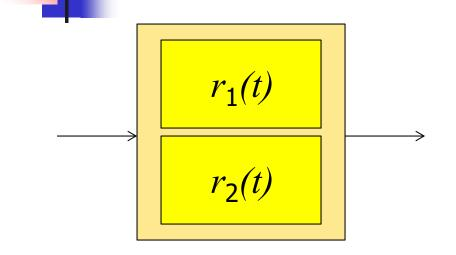
- What is the reliability of a system that is made of the above two components?
  - Failure rate of first component:  $\lambda_1$
  - Failure rate of second component:  $\lambda_2$



- Total failure rate =  $\lambda_1 + \lambda_2$
- Mean time to failure =  $1/(\lambda_1 + \lambda_2)$
- Total reliability:

$$R(t) = r_1(t)r_2(t) = e^{-(\lambda_1 + \lambda_2)t}$$

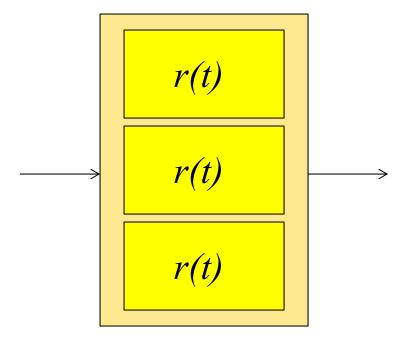
## Simple Reliability Modeling



Note: This system needs at least one of the two components to function.

Total reliability?

#### **Triple Modular Redundancy**

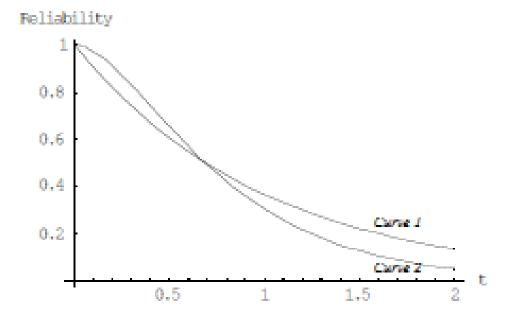


Note: This system needs at least two of the three components to function.

#### Total reliability?

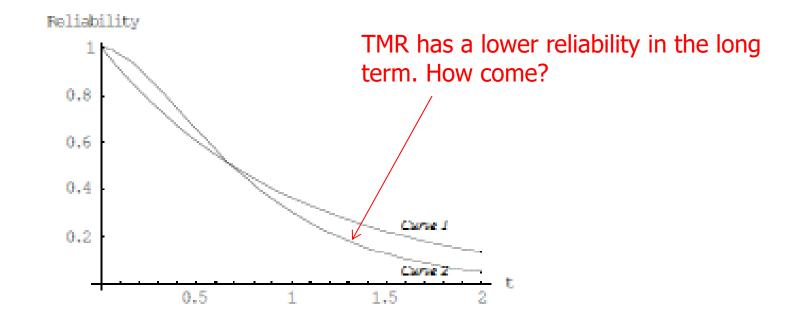
#### **Triple Modular Redundancy**

#### Which case is TMR?



#### **Triple Modular Redundancy**

#### Which case is TMR?



## Which Side Would You Take?

- Improving the reliability of increasingly complex software is a serious challenge. There are two philosophical positions:
  - The diversity camp: Diversity in crops resists diseases... diversity in software improves reliability. The likelihood of making the same mistakes decreases as the degree of diversity increases. Don't put all your eggs in one basket.
  - The bullet-proof your basket camp: Concentrate all the available resource to one version and do it right. Do-it-rightthe-first-time is the time honored approach to quality products.

# Software Development Postulates

- In science we rely on facts and logic. Let's begin with well known observations in software development.
   We make three postulates:
  - P1: Complexity Breeds Bugs. Everything else being equal, the more complex the software project is, the harder it is to make it reliable.
  - P2: All Bugs are Not Equal. You fix a bunch of obvious bugs quickly, but finding and fixing the last few bugs is much harder, if you can ever hunt them down.
  - P3: All Budgets are Finite. There is only a finite amount of effort (budget) that we can spend on any project.

### **Implications of the Postulates**

- A reliability function in the form:
  *R(Effort, Complexity, t) = e<sup>-kC t/E</sup>* satisfies P1 and P2
- The Finite Budget Assumption implies that diversity is not free. If we go for n version diversity, we must divide the available effort n-ways. This allows us to compare different approaches fairly.

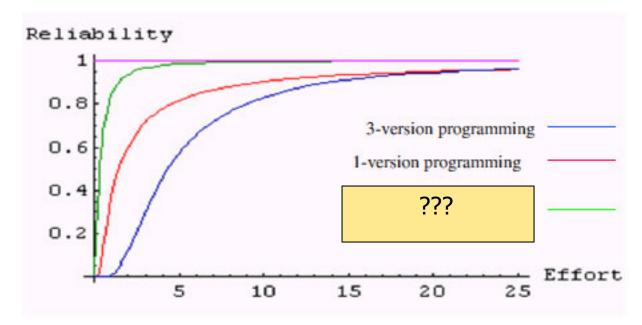
### **Implications of the Postulates**

 $R(Effort, Complexity, t) = e^{-kC t/E}$ 

 Note: splitting the effort greatly reduces reliability.

# Analysis

Analysis shows that redundancy/diversity does not win. What are we going to do??



 $R(Effort, Complexity, t) = e^{-kC t/E}$ 

17

Another Look at Redundancy: Complexity Reduction

- Safety-critical versus performance requirements
- Example: power steering



Another Look at Redundancy: Complexity Reduction

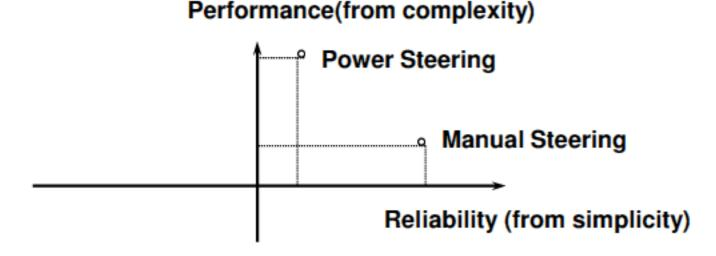
#### Power steering:

- Safety requirements: cannot lose control over steering even when power is lost (must have mechanical backup)
- Performance requirements: ease of steering

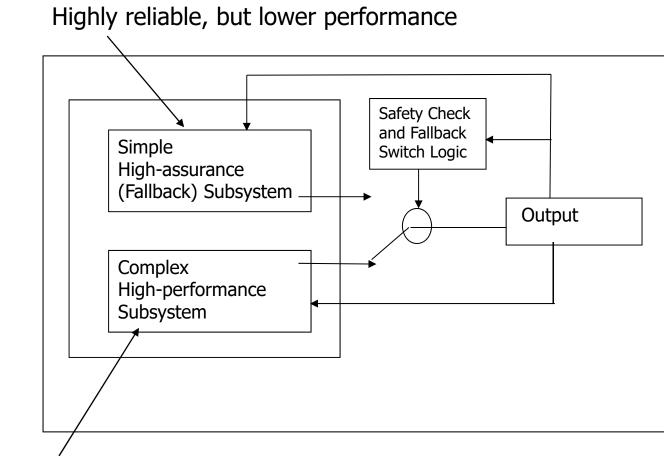


Analytic Redundancy and Complexity Reduction

 Partial redundancy via simple backup that meets only safety-critical requirements



#### An Architectural Pattern for Combining Performance and Robustness



Better performance, but less reliable

- Component with mean time to failure = 10 years. Compare the reliability of:
  - a) Using this component alone
  - b) TMR using three versions of this component

Component with mean time to failure = 10 years. Compare the reliability of:

 a) Using this component alone
 b) TMR using three versions of this component

 After 1 year

Component with mean time to failure = 10 years. Compare the reliability of:

 a) Using this component alone
 b) TMR using three versions of this component

 After 15 years

- Component with mean time to failure = 10 years.
  Compare the reliability of:
  - a) Using this component alone
  - b) TMR using three versions of this component
  - c) Using this component with a reduced complexity backup (C = 0.1)
  - After 15 years

- Component with mean time to failure = 10 years (at unit complexity and unit budget). Compare the reliability of:
  - a) Using this component alone
  - b) TMR using three versions of this component assuming same total budget
  - After 1 year

#### Lessons Learned?

#### Lessons Learned

- More components/redundancy is not always better
- When budget is finite, more components means "spreading thinner" → lower reliability
- Having a simple (i.e., low complexity) backup significantly improves reliability!