CS/ECE 374: Algorithms & Models of Computation

Directed Graphs and DFS

Lecture 16 March 21, 23, 2023

Topics

- Structure of directed graphs
 - Directed acyclic graphs (DAGs) and topological sort
 - Strong connected components and meta graph representation
- DFS and its properties includig pre/post numbering
- Linear time algorithm for compuing all SCCs of a directed graph

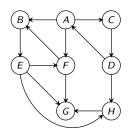
Strong Connected Components (SCCs)

Algorithmic Problem

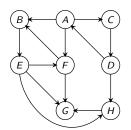
Find all SCCs of a given directed graph.

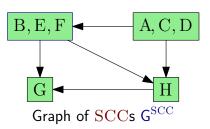
Previous lecture:

Saw an $O(n \cdot (n + m))$ time algorithm. This lecture: sketch of a O(n + m) time algorithm.



Graph of SCCs





Meta-graph of SCCs

Let $S_1, S_2, \dots S_k$ be the strong connected components (i.e., SCCs) of G. The graph of SCCs is G^{SCC}

- Vertices are $S_1, S_2, \dots S_k$
- ② There is an edge (S_i, S_j) if there is some $u \in S_i$ and $v \in S_j$ such that (u, v) is an edge in G.

Chandra Chekuri (UIUC)

Reversal and SCCs

Proposition

For any graph G, the graph of SCCs of G^{rev} is the same as the reversal of G^{SCC} .

Proof.

Exercise.

5/61

SCCs and DAGs

Proposition

For any graph G, the graph G^{SCC} has no directed cycle.

Proof.

If G^{SCC} has a cycle S_1, S_2, \ldots, S_k then $S_1 \cup S_2 \cup \cdots \cup S_k$ should be in the same SCC in G. Formal details: exercise.

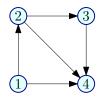
Part I

Directed Acyclic Graphs

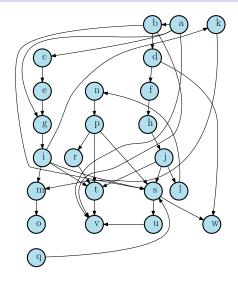
Directed Acyclic Graphs

Definition

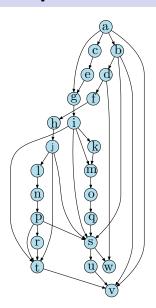
A directed graph G is a directed acyclic graph (DAG) if there is no directed cycle in G.



DAGs can be complicated



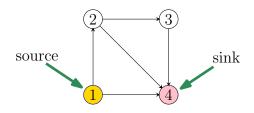
DAGs can be complicated



DAGs can be dense

A DAG on n vertices can have $\Omega(n^2)$ edges. Which ones?

Sources and Sinks



Definition

- ① A vertex *u* is a **source** if it has no in-coming edges.
- ② A vertex u is a **sink** if it has no out-going edges.

DAG Properties

Proposition

Every DAG G has at least one source and at least one sink.

DAG Properties

Proposition

Every DAG G has at least one source and at least one sink.

Proof.

Let $P = v_1, v_2, \ldots, v_k$ be a *longest* (or a *maximal*) path in G. Claim that v_1 is a source and v_k is a sink. Suppose v_1 is not a source. Then v_1 has an incoming edge which either creates a cycle, or creates a longer path, both of which are contradictions. Similarly if v_k is not a sink, then it has an outgoing edge and creates a cycle, or a longer path.

DAG Properties

Proposition

Every DAG G has at least one source and at least one sink.

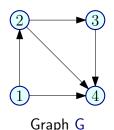
Proof.

Let $P = v_1, v_2, \ldots, v_k$ be a *longest* (or a *maximal*) path in G. Claim that v_1 is a source and v_k is a sink. Suppose v_1 is not a source. Then v_1 has an incoming edge which either creates a cycle, or creates a longer path, both of which are contradictions. Similarly if v_k is not a sink, then it has an outgoing edge and creates a cycle, or a longer path.

- G is a DAG if and only if G^{rev} is a DAG.
- ② G is a DAG if and only each node is in its own strong connected component.

Formal proofs: exercise.

Topological Ordering/Sorting





Topological Ordering of G

Definition

A topological ordering/topological sorting of G = (V, E) is an ordering \prec on V such that if $(u \rightarrow v) \in E$ then $u \prec v$.

Informal equivalent definition:

One can order the vertices of the graph along a line (say the x-axis) such that all edges are from left to right.

DAGs and Topological Sort

Lemma

A directed graph G can be topologically ordered **if and only if** it is a DAG.

Need to show both directions.

DAGs and Topological Sort

Lemma

A directed graph G can be topologically ordered **if** it is a DAG.

Proof.

Consider the following algorithm:

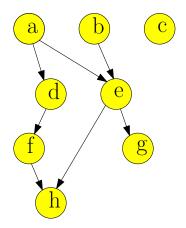
- 1 Pick a source u, output it.
- 2 Remove u and all edges out of u.
- 3 Repeat until graph is empty.

Exercise: prove this gives toplogical sort.



Exercise: show algorithm can be implemented in O(m + n) time.

Topological Sort: Example



DAGs and Topological Sort

Lemma

A directed graph G can be topologically ordered **only if** it is a DAG.

Proof.

Suppose G is not a \overline{DAG} and has a topological ordering \prec . G has a cycle $C = u_1, u_2, ..., u_k, u_1$.

Then $u_1 \prec u_2 \prec \ldots \prec u_k \prec u_1!$

That is... $u_1 \prec u_1$.

A contradiction (to \prec being an order).

Not possible to topologically order the vertices.

DAGs and Topological Sort

Note: A DAG G may have many different topological sorts.

Question: What is a \overline{DAG} with the most number of distinct topological sorts for a given number n of vertices?

Question: What is a \overline{DAG} with the least number of distinct topological sorts for a given number n of vertices?

Cycles in graphs

Question: Given an *undirected* graph how do we check whether it has a cycle and output one if it has one?

Question: Given an *directed* graph how do we check whether it has a cycle and output one if it has one?

To Remember: Structure of Graphs

Undirected graph: connected components of G = (V, E) partition V and can be computed in O(m + n) time.

Directed graph: the meta-graph G^{SCC} of G can be computed in O(m+n) time. G^{SCC} gives information on the partition of V into strong connected components and how they form a DAG structure.

Above structural decomposition will be useful in several algorithms

Part II

Depth First Search (DFS)

Depth First Search

DFS is a special case of Basic Search but is a versatile graph exploration strategy. John Hopcroft and Bob Tarjan (Turing Award winners) demonstrated the power of **DFS** to understand graph structure. **DFS** can be used to obtain linear time (O(m+n)) algorithms for

- Finding cut-edges and cut-vertices of undirected graphs
- Finding strong connected components of directed graphs
- Linear time algorithm for testing whether a graph is planar Many other applications as well.

DFS in Undirected Graphs

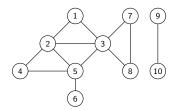
Recursive version. Easier to understand some properties.

```
\begin{array}{c} \mathsf{DFS}(G) \\ \mathsf{for} \ \mathsf{all} \ u \in V(G) \ \mathsf{do} \\ \quad \mathsf{Mark} \ u \ \mathsf{as} \ \mathsf{unvisited} \\ \mathsf{Set} \ \mathsf{pred}(u) \ \mathsf{to} \ \mathsf{null} \\ \mathsf{T} \ \mathsf{is} \ \mathsf{set} \ \mathsf{to} \ \emptyset \\ \mathsf{while} \ \exists \ \mathsf{unvisited} \ u \ \mathsf{do} \\ \quad \mathsf{DFS}(u) \\ \mathsf{Output} \ \mathsf{T} \end{array} \qquad \begin{array}{c} \mathsf{DFS}(u) \\ \mathsf{Mark} \ u \ \mathsf{as} \ \mathsf{visited} \\ \mathsf{for} \ \mathsf{each} \ uv \ \mathsf{in} \ \mathit{Out}(u) \ \mathsf{do} \\ \mathsf{if} \ v \ \mathsf{is} \ \mathsf{not} \ \mathsf{visited} \ \mathsf{then} \\ \mathsf{add} \ \mathsf{edge} \ uv \ \mathsf{to} \ \mathsf{T} \\ \mathsf{set} \ \mathsf{pred}(v) \ \mathsf{to} \ u \\ \mathsf{DFS}(v) \end{array}
```

Implemented using a global array $\it Visited$ for all recursive calls. $\it T$ is the search tree/forest.

Non-recursive version: based on stacks

Example



Edges classified into two types: $uv \in E$ is a

- tree edge: belongs to T
- 2 non-tree edge: does not belong to T

Properties of DFS tree

Proposition

- **1** is a forest
- \circ connected components of T are same as those of G.
- **1** If $uv \in E$ is a non-tree edge then, in T, either:
 - $\mathbf{0}$ \mathbf{u} is an ancestor of \mathbf{v} , or
 - \mathbf{v} is an ancestor of \mathbf{u} .

Question: Why are there no *cross-edges*?

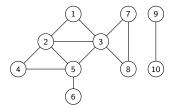
DFS with Visit Times

Keep track of when nodes are visited.

```
\begin{array}{c} \mathsf{DFS}({\it G}) \\ \quad \mathsf{for \ all} \  \, \textit{\textit{u}} \in \textit{\textit{V}}({\it G}) \  \, \mathsf{do} \\ \quad \quad \mathsf{Mark} \  \, \textit{\textit{u}} \  \, \mathsf{as} \  \, \mathsf{unvisited} \\ \textit{\textit{T} \  \, is \  \, \mathsf{set} \  \, \mathsf{to} \  \, \emptyset} \\ \textit{\textit{time}} = 0 \\ \quad \mathsf{while} \  \, \exists \mathsf{unvisited} \  \, \textit{\textit{u}} \  \, \mathsf{do} \\ \quad \quad \mathsf{DFS}(\textit{\textit{u}}) \\ \mathsf{Output} \  \, \textit{\textit{T}} \end{array}
```

```
DFS(u)
   Mark u as visited
   pre(u) = ++time
   for each uv in Out(u) do
       if v is not marked then
        add edge uv to T
        DFS(v)
   post(u) = ++time
```

Example



Node u is active in time interval [pre(u), post(u)]

Proposition

For any two nodes u and v, the two intervals [pre(u), post(u)] and [pre(v), post(v)] are disjoint or one is contained in the other.

Node u is active in time interval [pre(u), post(u)]

Proposition

For any two nodes u and v, the two intervals [pre(u), post(u)] and [pre(v), post(v)] are disjoint or one is contained in the other.

Proof.

Node u is active in time interval [pre(u), post(u)]

Proposition

For any two nodes u and v, the two intervals [pre(u), post(u)] and [pre(v), post(v)] are disjoint or one is contained in the other.

Proof.

Assume without loss of generality that pre(u) < pre(v). Then v visited after u.

Node u is active in time interval [pre(u), post(u)]

Proposition

For any two nodes u and v, the two intervals [pre(u), post(u)] and [pre(v), post(v)] are disjoint or one is contained in the other.

Proof.

- Assume without loss of generality that pre(u) < pre(v). Then
 v visited after u.
- If $\mathsf{DFS}(v)$ invoked before $\mathsf{DFS}(u)$ finished, $\mathsf{post}(v) < \mathsf{post}(u)$.

Node u is active in time interval [pre(u), post(u)]

Proposition

For any two nodes u and v, the two intervals [pre(u), post(u)] and [pre(v), post(v)] are disjoint or one is contained in the other.

Proof.

- Assume without loss of generality that pre(u) < pre(v). Then v visited after u.
- If $\mathsf{DFS}(v)$ invoked before $\mathsf{DFS}(u)$ finished, $\mathsf{post}(v) < \mathsf{post}(u)$.
- ullet If $\mathsf{DFS}(v)$ invoked after $\mathsf{DFS}(u)$ finished, $\mathsf{pre}(v) > \mathsf{post}(u)$. \Box

Node u is active in time interval [pre(u), post(u)]

Proposition

For any two nodes u and v, the two intervals [pre(u), post(u)] and [pre(v), post(v)] are disjoint or one is contained in the other.

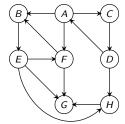
Proof.

- Assume without loss of generality that pre(u) < pre(v). Then v visited after u.
- If $\mathsf{DFS}(v)$ invoked before $\mathsf{DFS}(u)$ finished, $\mathsf{post}(v) < \mathsf{post}(u)$.
- ullet If $\mathsf{DFS}(v)$ invoked after $\mathsf{DFS}(u)$ finished, $\mathsf{pre}(v) > \mathsf{post}(u)$. \Box

pre and post numbers useful in several applications of DFS


DFS in Directed Graphs

Example



31

Example



Generalizing ideas from undirected graphs:

1 DFS(G) takes O(m + n) time.

Generalizing ideas from undirected graphs:

- **1 DFS**(G) takes O(m + n) time.
- ② Edges added form a *branching*: a forest of out-trees. Output of DFS(G) depends on the order in which vertices are considered.

Generalizing ideas from undirected graphs:

- **1 DFS**(G) takes O(m + n) time.
- ② Edges added form a *branching*: a forest of out-trees. Output of DFS(G) depends on the order in which vertices are considered.
- If u is the first vertex considered by DFS(G) then DFS(u) outputs a directed out-tree T rooted at u and a vertex v is in T if and only if $v \in rch(u)$

Generalizing ideas from undirected graphs:

- **1 DFS**(G) takes O(m + n) time.
- 2 Edges added form a *branching*: a forest of out-trees. Output of DFS(G) depends on the order in which vertices are considered.
- **3** If u is the first vertex considered by DFS(G) then DFS(u) outputs a directed out-tree T rooted at u and a vertex v is in T if and only if $v \in rch(u)$
- For any two vertices x, y the intervals $[\mathbf{pre}(x), \mathbf{post}(x)]$ and $[\mathbf{pre}(y), \mathbf{post}(y)]$ are either disjoint or one is contained in the other.

Generalizing ideas from undirected graphs:

- **1 DFS**(G) takes O(m + n) time.
- ② Edges added form a *branching*: a forest of out-trees. Output of DFS(G) depends on the order in which vertices are considered.
- **3** If u is the first vertex considered by DFS(G) then DFS(u) outputs a directed out-tree T rooted at u and a vertex v is in T if and only if $v \in rch(u)$
- For any two vertices x, y the intervals $[\mathbf{pre}(x), \mathbf{post}(x)]$ and $[\mathbf{pre}(y), \mathbf{post}(y)]$ are either disjoint or one is contained in the other.

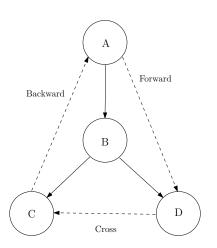
Note: Not obvious whether DFS(G) is useful in dir graphs but it is.

DFS Tree

Edges of G can be classified with respect to the DFS tree T as:

- Tree edges that belong to T
- ② A forward edge is a non-tree edges (x, y) such that pre(x) < pre(y) < post(y) < post(x).
- 3 A backward edge is a non-tree edge (y, x) such that pre(x) < pre(y) < post(y) < post(x).
- 4 Cross edge is a non-tree edges (x, y) such that the intervals $[\operatorname{pre}(x), \operatorname{post}(x)]$ and $[\operatorname{pre}(y), \operatorname{post}(y)]$ are disjoint.

Types of Edges



Cycles in graphs

Question: Given an *undirected* graph how do we check whether it has a cycle and output one if it has one?

Question: Given an *directed* graph how do we check whether it has a cycle and output one if it has one?

Using **DFS**...

... to check for Acylicity and compute Topological Ordering

Question

Given G, is it a \overline{DAG} ? If it is, generate a topological sort. Else output a cycle C.

37

Using **DFS**...

... to check for Acylicity and compute Topological Ordering

Question

Given G, is it a \overline{DAG} ? If it is, generate a topological sort. Else output a cycle C.

DFS based algorithm:

- Compute DFS(G)
- ② If there is a back edge e = (v, u) then G is not a DAG. Output cyclce C formed by path from u to v in T plus edge (v, u).
- 3 Otherwise output nodes in decreasing post-visit order. Note: no need to sort, DFS(G) can output nodes in this order.

Algorithm runs in O(n + m) time.

Using **DFS**...

... to check for Acylicity and compute Topological Ordering

Question

Given G, is it a \overline{DAG} ? If it is, generate a topological sort. Else output a cycle C.

DFS based algorithm:

- Compute DFS(G)
- ② If there is a back edge e = (v, u) then G is not a DAG. Output cyclce C formed by path from u to v in T plus edge (v, u).
- 3 Otherwise output nodes in decreasing post-visit order. Note: no need to sort, DFS(G) can output nodes in this order.

Algorithm runs in O(n + m) time.

Correctness is not so obvious. See next two propositions.

Back edge and Cycles

Proposition

G has a cycle iff there is a back-edge in DFS(G).

Proof.

If: (u, v) is a back edge implies there is a cycle C consisting of the path from v to u in **DFS** search tree and the edge (u, v).

Only if: Suppose there is a cycle $C = v_1 \rightarrow v_2 \rightarrow ... \rightarrow v_k \rightarrow v_1$. Let v_i be first node in C visited in DFS.

All other nodes in C are descendants of v_i since they are reachable from v_i .

Therefore, (v_{i-1}, v_i) (or (v_k, v_1) if i = 1) is a back edge.

Proof

Proposition


If G is a DAG and post(v) > post(u), then (u, v) is not in G.

Proof.

Assume post(v) > post(u) and (u, v) is an edge in G. We derive a contradiction. One of two cases holds from DFS property.

- Case 1: [pre(u), post(u)] is contained in [pre(v), post(v)]. Implies that u is explored during DFS(v) and hence is a descendent of v. Edge (u, v) implies a cycle in G but G is assumed to be DAG!
- Case 2: [pre(u), post(u)] is disjoint from [pre(v), post(v)]. This cannot happen since v would be explored from u.

Example



Part III

Linear time algorithm for finding all strong connected components of a directed graph

Finding all SCCs of a Directed Graph

Problem

Given a directed graph G = (V, E), output *all* its strong connected components.

Finding all SCCs of a Directed Graph

Problem

Given a directed graph G = (V, E), output *all* its strong connected components.

Straightforward algorithm:

```
Mark all vertices in V as not visited. 

for each vertex u \in V not visited yet do find \mathrm{SCC}(G,u) the strong component of u: Compute \mathrm{rch}(G,u) using \mathrm{DFS}(G,u) Compute \mathrm{rch}(G^{\mathrm{rev}},u) using \mathrm{DFS}(G^{\mathrm{rev}},u) \mathrm{SCC}(G,u) \leftarrow \mathrm{rch}(G,u) \cap \mathrm{rch}(G^{\mathrm{rev}},u) \forall u \in \mathrm{SCC}(G,u): Mark u as visited.
```

Running time: O(n(n+m))

Finding all SCCs of a Directed Graph

Problem

Given a directed graph G = (V, E), output *all* its strong connected components.

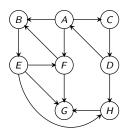
Straightforward algorithm:

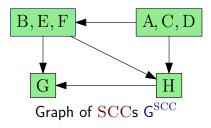
```
Mark all vertices in V as not visited. 

for each vertex u \in V not visited yet do find \mathrm{SCC}(G,u) the strong component of u: Compute \mathrm{rch}(G,u) using \mathrm{DFS}(G,u) Compute \mathrm{rch}(G^{\mathrm{rev}},u) using \mathrm{DFS}(G^{\mathrm{rev}},u) \mathrm{SCC}(G,u) \leftarrow \mathrm{rch}(G,u) \cap \mathrm{rch}(G^{\mathrm{rev}},u) \forall u \in \mathrm{SCC}(G,u): Mark u as visited.
```

Running time: O(n(n+m))Is there an O(n+m) time algorithm?

Structure of a Directed Graph





Reminder

 $\mathsf{G}^{\mathrm{SCC}}$ is created by collapsing every strong connected component to a single vertex.

Proposition

For a directed graph G, its meta-graph G^{SCC} is a DAG.

Exploit structure of meta-graph..

Wishful Thinking Algorithm

- **1** Let u be a vertex in a sink SCC of G^{SCC}
- ② Do DFS(u) to compute SCC(u)
- **3** Remove SCC(u) and repeat

Exploit structure of meta-graph..

Wishful Thinking Algorithm

- **1** Let u be a vertex in a sink SCC of G^{SCC}
- ② Do DFS(u) to compute SCC(u)
- 3 Remove SCC(u) and repeat

Justification

1 DFS(u) only visits vertices (and edges) in SCC(u)

Exploit structure of meta-graph..

Wishful Thinking Algorithm

- Let u be a vertex in a sink SCC of G^{SCC}
- 2 Do **DFS**(u) to compute **SCC**(u)
- **3** Remove SCC(u) and repeat

Justification

- **1 DFS**(u) only visits vertices (and edges) in SCC(u)
- 2 ... since there are no edges coming out a sink!
- **3**
- 4

Exploit structure of meta-graph..

Wishful Thinking Algorithm

- Let u be a vertex in a sink SCC of G^{SCC}
- 2 Do DFS(u) to compute SCC(u)
- 3 Remove SCC(u) and repeat

Justification

- **1 DFS**(u) only visits vertices (and edges) in SCC(u)
- 2 ... since there are no edges coming out a sink!
- 3 **DFS**(u) takes time proportional to size of SCC(u)
- **4**

Exploit structure of meta-graph..

Wishful Thinking Algorithm

- **1** Let u be a vertex in a sink SCC of G^{SCC}
- ② Do DFS(u) to compute SCC(u)
- **3** Remove SCC(u) and repeat

Justification

- **OPS**(u) only visits vertices (and edges) in SCC(u)
- 2 ... since there are no edges coming out a sink!
- 3 **DFS**(u) takes time proportional to size of SCC(u)
- **1** Therefore, total time O(n + m)!

Big Challenge(s)

How do we find a vertex in a sink SCC of G^{SCC} ?

Big Challenge(s)

How do we find a vertex in a sink SCC of GSCC?

Can we obtain an *implicit* topological sort of $G^{\rm SCC}$ without computing $G^{\rm SCC}$?

45

Big Challenge(s)

How do we find a vertex in a sink SCC of G^{SCC} ?

Can we obtain an *implicit* topological sort of $G^{\rm SCC}$ without computing $G^{\rm SCC}$?

Answer: DFS(G) gives some information!

Linear Time Algorithm

..for computing the strong connected components in G

```
do DFS(G^{\mathrm{rev}}) and output vertices in decreasing post order. Mark all nodes as unvisited for each u in the computed order do if u is not visited then DFS(u)

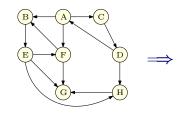
Let S_u be the nodes reached by u
Output S_u as a strong connected component Remove S_u from G
```

Theorem

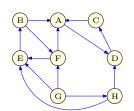
Algorithm runs in time O(m + n) and correctly outputs all the SCCs of G.

Linear Time Algorithm: Initial steps

Graph G:

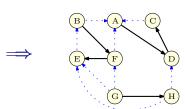


Reverse graph **G**^{rev}:

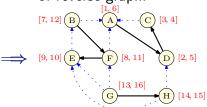


47

DFS of reverse graph:

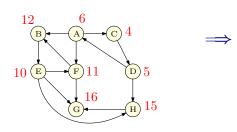


Pre/Post **DFS** numbering of reverse graph:

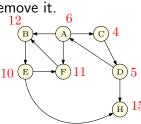


Removing connected components: 1

Original graph G with rev post numbers:



Do **DFS** from vertex G remove it.



SCC computed:

{**G**}

Removing connected components: 3

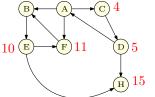
Do **DFS** from vertex **G** remove it.

12

6

A

C 4



SCC computed: {*G*}

Do **DFS** from vertex H, remove it.



10 E F 11

SCC computed:

$$\{G\},\{H\}$$

49

Removing connected components: 3

Do **DFS** from vertex H, remove it.

B
A
C 4

Do **DFS** from vertex B Remove visited vertices: $\{F, B, E\}$.



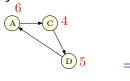
SCC computed:
$$\{G\}, \{H\}$$

SCC computed:
$$\{G\}, \{H\}, \{F, B, E\}$$

50

Removing connected components: 4

Do **DFS** from vertex F Remove visited vertices: $\{F, B, E\}$.



SCC computed: {*G*}, {*H*}, {*F*, *B*, *E*}

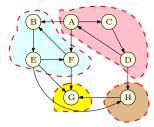
Do **DFS** from vertex **A** Remove visited vertices:

 $\{A,C,D\}.$

SCC computed:

 $\{G\}, \{H\}, \{F, B, E\}, \{A, C, D\}$

Final result



SCC computed:

$$\{G\}, \{H\}, \{F, B, E\}, \{A, C, D\}$$

Which is the correct answer!

Obtaining the meta-graph...

Once the strong connected components are computed.

Exercise:

Given all the strong connected components of a directed graph G = (V, E) show that the meta-graph G^{SCC} can be obtained in O(m+n) time.

Solving Problems on Directed Graphs

A template for a class of problems on directed graphs:

- Is the problem solvable when **G** is strongly connected?
- Is the problem solvable when **G** is a DAG?
- If the above two are feasible then is the problem solvable in a general directed graph G by considering the meta graph G^{SCC}?

Part IV

An Application to make

Make/Makefile

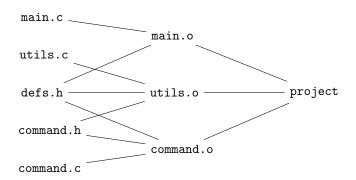
- I know what make/makefile is.
- I do NOT know what make/makefile is.

make Utility [Feldman]

- Unix utility for automatically building large software applications
- A makefile specifies
 - Object files to be created,
 - Source/object files to be used in creation, and
 - 6 How to create them

An Example makefile

makefile as a Digraph



Computational Problems for make

- Is the makefile reasonable?
- If it is reasonable, in what order should the object files be created?
- If it is not reasonable, provide helpful debugging information.
- If some file is modified, find the fewest compilations needed to make application consistent.

Algorithms for make

- Is the makefile reasonable? Is G a DAG?
- ② If it is reasonable, in what order should the object files be created? Find a topological sort of a DAG.
- If it is not reasonable, provide helpful debugging information. Output a cycle. More generally, output all strong connected components.
- If some file is modified, find the fewest compilations needed to make application consistent.
 - Find all vertices reachable (using **DFS/BFS**) from modified files in directed graph, and recompile them in proper order. Verify that one can find the files to recompile and the ordering in linear time.

Take away Points

- Given a directed graph G, its SCCs and the associated acyclic meta-graph G^{SCC} give a structural decomposition of G that should be kept in mind.
- There is a DFS based linear time algorithm to compute all the SCCs and the meta-graph. Properties of DFS crucial for the algorithm.
- 3 DAGs arise in many application and topological sort is a key property in algorithm design. Linear time algorithms to compute a topological sort (there can be many possible orderings so not unique).